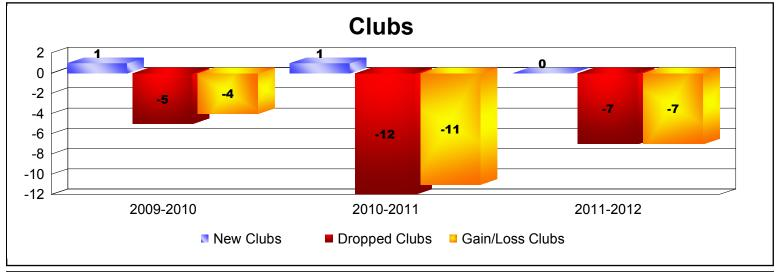
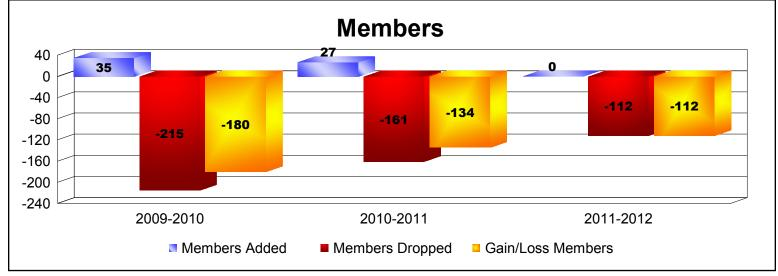
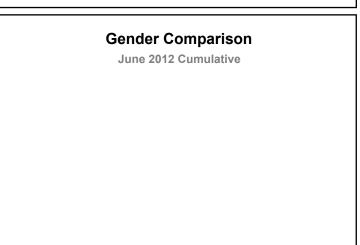
**Disbanded Districts**As of June 2012 Cumulative

Year	New Clubs	Dropped Clubs	Gain/ Loss Clubs	New Members	Charter Members	Reinstate Members	Transfer Members	Total Member Added	Total Members Dropped	Gain/ Loss Members
2009-2010	1	-5	-4	13	20	2	0	35	-215	-180
2010-2011	1	-12	-11	6	20	1	0	27	-161	-134
2011-2012	0	-7	-7	0	0	0	0	0	-112	-112
Average	1	-8	-7	6	13	1	0	21	-163	-142









MBR0065 Page 1 of 1 9/2/2014 12:30:34PM